

DOT COLLECTION



# Functional design: beauty in simplicity

The sun is going down. The room is covered in twilight. The artificial light takes over the lead. Now we depend on it as we look at the space around us. That's why lighting is an important substance of everyday use, which should carefully combine form with function.


The DOT collection embraces the advantages of both technical lighting and a designer look. Its hallmark is the inner circle – usually in a contrasting colour to the interior of the luminaire's finish. The central element has a dual role: functional and aesthetic. The source of light is located on it.

Mounting the light source on the inner circle allows you to hide it from the observer's view. It almost completely eliminates the glare effect. The light is directed towards the interior of the luminaire and it is reflected from it before

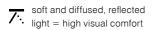
it reaches the room. Luminaire's inner part is illuminated in a pleasant way and the light that comes out on the outside is perceived as soft and comfortable.

The DOT series offers functional, soft light in a modern form. Thanks to the different sizes of available luminaires – the larger MAXI RING and the smaller REVEL – they fit both into private interiors and public spaces such as lobbies or restaurants. After all, in spite of their function, refined interiors deserve well-thought-out and beautiful lighting solutions.





## **DOT** collection





high quality LED light (CRI>90)

--- diversified dimensions = greater ☐ ! flexibility in lighting design










## Geometric style

Forms that surround us affect both our visual and emotional comfort. It is so regardless of the type of space – home, office, public or recreational. That is why many everyday objects are created with exceptional aesthetic care. It is no different with lighting fixtures. The DOT series is the best proof that good design can go hand in hand with functionality.

The collection attracts viewer's eye with a geometric line. The series distinguishes itself by the characteristic inner circle – DOT. The light source is placed on it. Thanks to this, before the light reaches the room, it reflects from the

interior of the luminaire which is gently illuminated. The light coming outside is diffused and pleasing to the eye. The geometric forms of the DOT series is particularly interesting in compositions.













### MAXI RING dot



### REVEL dot



The DOT collection combines interesting design with the advantages of architectural lighting. The geometric shape hides a high quality LED light source (CRI>90) within. Thanks to placing it invisibly on the inner side of the smaller circle, its reflection from the interior of the luminaire

makes the light emission pleasantly dispersed. Diversified dimensions of the DOT collection make it an interesting lighting proposition for both home and commercial interiors.

#### AQUAFORM Inc. sp. z o.o.

All dimensions and technical data in catalogues are provided for guidance purposes only. Actual data may differ slightly due to the production process. Technical information contained within Aquaform's website, data sheets or mounting instructions shall prevail over the information contained in catalogues. Aquaform Inc. reserves the right to change the presented materials and product specifications without prior notice. Aquaform Inc. takes no responsibility for any possible misprints. All photos, icons and images are copyright protected. Images are illustrative presentations of products and colours. Information contained in the catalogue shall not constitute an offer, also within the meaning of art. 66 § 1 of Polish Civil Code. | © 2019 AQUAFORM Inc. sp. z. o. | All rights reserved.